

Side Sliding Sectional Door

Unhindered access with full passage height



Hörmann brand quality

Top safety and reliability



"A good reputation must be earned." (August Hörmann)


In line with the founder's philosophy, the Hörmann brand today is a true promise of quality. The family-owned company has over 75 years of experience in door and operator construction and, with sales of over 20 million doors, is no. 1 in Europe. This makes a Hörmann side sliding sectional door a reassuring purchase.





Brand quality "Made in Germany"

All doors and operator components are developed and manufactured by Hörmann, are perfectly matched to each other and tested and certified by independent, recognised institutes to ensure your safety. They are manufactured in Germany according to the DIN ISO 9001 quality management system and fulfil all the requirements of European standard 13241-1. Furthermore, our highly qualified employees work intensively on new products, continual further developments and improvements to details. Patents and unique products on the market are the result of this.



Garage doors for generations

Endurance tests under real conditions ensure mature series products with Hörmann quality. Thanks to this, as well as excellent technical solutions and uncompromising quality assurance, you receive a 10-year warranty on all Hörmann side sliding sectional doors and a 5-year warranty on Hörmann operators.*



An eye on the future

Hörmann is setting a good example. This is why, since 2013, the company has obtained 40 % of its required energy from green sources and will continue to increase this percentage. At the same time, many tonnes of CO₂ are saved each year thanks to the introduction of an intelligent and certified energy management system. And last but not least, Hörmann offers products for sustainable construction.

Find out more about Hörmann's activities to protect the environment in the brochure "We think green".

^{*} The complete warranty conditions can be found at: www.hoermann.com

Good reasons to try Hörmann

Innovations from the market leader



Twin rollers

42-mm-thick panels with PU foam infill are guided safely and precisely at the top by stable twin rollers and at the bottom in a rounded floor rail. The floor rail is easy to clean, as it is open on both ends.

Finger trap protection inside and outside

Optimally shaped door section transitions and hinges prevent fingers from being accidentally trapped.

Double automatic safety cut-out

The reliable automatic safety cut-out is active during both the opening and the closing cycle of the door. The door stops immediately if there is an obstacle in the opening zone or in the wall guide. This prevents injuries and damage to vehicles or property.

Automatic wicket door function can be operated via the door handle





Automatic

Convenient

Into your garage faster

Side sliding sectional doors can also be opened partially to allow pedestrians to pass. This lets you get into your garage faster, without the need for the whole door to be open.

More convenient with automatic partial opening

The passage width can be individually set in doors with an operator. The door is operated via the hand transmitter or the optional door handle with radio module.

For further information, please see page 13.

The modern radio system for garage door and entrance gate operators

Our bi-directional, high-security BiSecur radio system is based on future-oriented technology that allows you to conveniently and safely operate garage doors, entrance gates, lights and much more.




Take a look at the video at: www.hoermann.com/videos



Double-skinned sandwich panels

Standard thermal insulation and a wide variety of surface finishes



Silkgrain // NEW

Decograin decors





3 decors

Traffic white RAL 9016

15 preferred colours

Thanks to its elegant appearance, the silky smooth Silkgrain surface finish is the first choice for modern architecture. A 50 % thicker external sheet on the sections also ensures higher stability and even smoother running.

Door styles

M-ribbed L-ribbed Decograin surface finishes with UV-resistant plastic film coating give your sectional door a striking and authentic timber look or an elegant metallic appearance in anthracite.

Door styles

M-ribbed L-ribbed Panelled



Performance characteristics according to European standard 13241-1

Thermal insulation

Section $U = 0.5 \text{ W/(m}^2 \cdot \text{K)}$ Fitted door* $U = 1.9 \text{ W/(m}^2 \cdot \text{K)}$

Sealing

Air Class 0
Water Class 0
Wind load Class 3

 $^{\star}\,$ The U-value applies to fitted doors without glazing with the dimensions: 5000 $\times\,2125$ mm


The elegance of the side sliding sectional door

In three styles



With an optimally matched operator system or as a manually operated door





M-ribbed



L-ribbed



Panellec

M-ribbed

Woodgrain

Traffic white RAL 9016 15 preferred colours

Sandgrain / NEW

Traffic white RAL 9016 3 preferred colours

Silkgrain / NEW

Traffic white RAL 9016 15 preferred colours

Decograin

Golden Oak, Dark Oak, Titan Metallic CH 703

Max. size

Width 6500 mm Height 3000 mm

L-ribbed

Sandgrain / NEW

Traffic white RAL 9016 3 preferred colours

Silkgrain / NEW

Traffic white RAL 9016 15 preferred colours

Decograin

Golden Oak, Dark Oak, Titan Metallic CH 703

Max. size

Width 6500 mm Height 3000 mm

Panelled

Woodgrain

Traffic white RAL 9016 15 preferred colours

Decograin

Golden Oak, Dark Oak

Max. size

Width 6500 mm Height 3000 mm

The example styles show doors with the dimensions 2500×2125 mm. The following pages illustrate all of the colours, technical data can be found from page 20 onwards.

Colours, decor surface finishes

It's your choice



15 equally-priced preferred colours

Double-skinned side sliding sectional doors come as standard in Traffic white RAL 9016, as well as in an additional 15 inexpensive preferred colours. The new Sandgrain surface finish is available in 3 preferred colours*.

The surfaces are perfectly protected against rust. Rain runs off without leaving any streaky marks thanks to the use of hot-galvanized material and a high-quality polyester-primer coating on both sides. A grey haze from air pollution is largely prevented.

Decograin surface finishes

Decograin is available in two natural-looking timber designs and with an anthracite metallic effect. An embossed wood grain gives it an authentic timber character. The door remains beautiful for a long time thanks to the special surface protection of the UV-resistant plastic film coating on the outside of the steel sections.

Side sliding sectional doors are generally supplied in Grey white, RAL 9002, on the interior of the door.

Dark colours should not be used for double-skinned steel doors that are exposed to the sun, as possible section deflection may restrict the door's function.

All colours based on RAL.

The colours and surfaces shown are subject to the limitations of the printing process and cannot be regarded as binding. Please seek the expert advice of your Hörmann specialist dealer.

15 preferred colours

Grey aluminium	RAL 9007
White aluminium*	RAL 9006
Terra brown*	RAL 8028
Clay brown	RAL 8003
Ochre brown	RAL 8001
Window grey	RAL 7040
Light grey	RAL 7035
Stone grey	RAL 7030
Anthracite grey*	RAL 7016
Fir green	RAL 6009
Moss green	RAL 6005
Pigeon blue	RAL 5014
Steel blue	RAL 5011
Ruby red	RAL 3003
Light ivory	RAL 1015

^{*} Preferred colours for Sandgrain surface finish

3 Decograin surface finishes



Decograin Golden Oak: medium-brown, golden-yellow oak decor



Decograin Dark Oak: walnut-coloured oak decor



Titan Metallic CH 703: anthracite with a metallic effect // NEW from autumn 2014

Glazings and handles

It's your choice

3 glazings



Glazing S0



Glazing S1



Glazing S2

The glazings for the top door area are available with a synthetic double pane, either clear or crystal structure.

The frames are white as standard and can also be delivered optionally in the colour of the door.

4 handle colours



White aluminium (RAL 9006)



Traffic white (RAL 9016)



Brown



Brushed stainless steel

Door handle positions



Standard door handle position for M-ribbed and L-ribbed



Door handle position for intermediate width for M-ribbed and L-ribbed



Door handle position for panels

Manually operated doors are supplied as standard with a handle in White aluminium. Three other colours are optionally available. The same versions are also available for automatic doors with automatic wicket door function.

The colours and surfaces shown are subject to the limitations of the printing process and cannot be regarded as binding.

Please seek the expert advice of your Hörmann specialist dealer.

Automatic wicket door function can be operated via the door handle

Automatic wicket door function for doors with operators

Individual partial opening

The passage width can be easily set on the operator. For example, a narrow passage for persons or a wider passage for bikes, motorcycles or wheelbarrows.

Easy operation

A brief actuation of the handle and the door automatically moves into the set position. Actuating the handle again closes the door.



Integrated lockable handle with full radio internal push button functions

Two buttons and a sliding switch on the interior side of the handle allow you to:

- [1] Completely open and close the door
- [2] Operate the wicket door function
- [3] Switch off the radio signal (away setting)



Hörmann BiSecur

A modern radio system for your home





Convenient querying of the door position

You no longer have to go out in all kinds of weather to check that your garage door is closed. At the press of a button, the colour of the LED on the HS 5 BS hand transmitter indicates the position of the door. Press the button again to close the door.

Note: An additional photocell is required if the door is operated out of view.

BiSecur Gateway and smartphone app // NEW

With the app and Hörmann Gateway, you can conveniently control your Hörmann garage door or entrance gate operators, Hörmann entrance door* and other devices using your smartphone or tablet.

Tested and certified

The newly developed, extremely secure BiSecur encryption protocol makes sure that no-one can copy your radio signal. Tested and certified by security experts at the Bochum University and as safe as online banking.

Award-winning design

In addition to a black or white design, BiSecur hand transmitters are characterised by an elegant shape that fits easily in the palm of your hand.

Hörmann's BiSecur hand transmitters with a high-gloss surface in a piano lacquer look have been awarded a design prize by an international jury.





^{*} With special equipment

Two operator variants

Safe both day and night with automatic door locking





SupraMatic

The supra-fast operator with many additional functions.

Opening speed: Approx. 12 to 18 cm/s**

Push and pull force: 650 N

Peak force: 800 N

Door width: up to 6500 mm

- 5-button hand transmitter HS 5 BS (black textured surface)
- Querying the door position
- Low power consumption in standby of less than 1 watt
- Extremely easy programming by entering a two-digit number
- Halogen lighting can be switched on / off separately
- Double automatic safety cut-out in the open and close direction
- Adjustable wicket door opening



ProMatic

The good-value starter model as an introduction to Hörmann's premium quality.

Opening speed:

Approx. 8 to 10 cm/s**

Pull and push force: 600 N

Peak force: 750 N

Door width: up to 3000 mm

- 2-button hand transmitter HSE 2 BS (black textured surface)
- Double automatic safety cut-out in the open and close direction
- Adjustable wicket door opening







- * The complete warranty conditions can be found at: www.hoermann.com
- ** Depending on the door width of the side sliding sectional door

Mobile radio accessories

For every situation

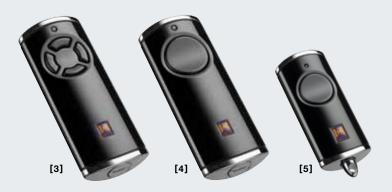




Hand transmitter HS 5 BS

4 button functions plus query button,

- [1] High-gloss black or white
- [2] Black textured surface **// NEW**



Hand transmitter HS 4 BS

4 button functions, [3] high-gloss black

Hand transmitter HS 1 BS

1 button function, [4] high-gloss black

Hand transmitter HSE 1 BS / NEW

1 button function, incl. eyelet for key ring [5] High-gloss black



Hand transmitter HSE 2 BS

2 button functions, incl. eyelet for key ring

[6] High-gloss black or white

[7] High-gloss green, purple, yellow, red, orange (Shown from left to right)

[8] Black textured surface with chrome or plastic caps **II NEW**

[9] Decors in silver, carbon, light rootwood, light timber, dark timber, dark rootwood (Shown from left to right)







Hand transmitter
HSD 2-A BS
Aluminium look,
2 button functions,
can also be used as a key ring

HSD 2-C BS
High-gloss chrome,
2 button functions,
can also be used as a key ring



Radio code switch FCT 3 BS For 3 functions, with illuminated buttons



Hand transmitter HSP 4 BS 4 button functions, with button lock-out, incl. key ring



Radio code switch FCT 10 BS For 10 functions, with illuminated buttons and protective cover





Hand transmitter
HSZ 1 BS
1 button function,

1 button function, for insertion in vehicle cigarette lighter

HSZ 2 BS 2 button functions, for insertion in vehicle cigarette lighter



Radio finger-scan FFL 12 BS For 2 functions and up to 12 fingerprints



Radio internal push button FIT 2 For 2 operators or operator functions



Key switch STUP 40 / STAP 40 In a recessed version and surface-mounted version, including 3 keys

Convincing technology

With an optimally matched operator system or as a manually operated door





Easily fitted

The frame of the side sliding sectional door is easy to screw together and can subsequently be fastened completely to the garage wall. Fitting in tight areas with only 140 to 450 mm sideroom is made possible with the DS track application (see the illustration on the left) with double side guide rails.



Precise door travel

Twin rollers [1] made of wear-resistant plastic move reliably and precisely on the aluminium rail and prevent the door sections from jumping out. They also make the door move quietly and easily, making it a breeze to operate the door by hand as well. Stable connecting hinges on the rollers and between the PU-foamed 42-mm-thick sections ensure good door leaf stability.



Flexible and weather-resistant seals [2] on the sides and in the lintel area of the door frame, as well as between the individual sections and at the bottom edge, also provide for good door sealing. The side seal optimally fills the door gap with a large-sized profile lip.



The bottom and top door guides close the door precisely. Two additional hooks [3] on the side of the door firmly connect the end of the door leaf to the side frame. This mechanical lock is also practical for preventing the door from being forced open.

To improve break-in resistance, manually operated doors can be optionally equipped with 3-point locking at the closing edge.

Well-guided

The aluminium floor rail [4] reliably guides the door sections and prevents the sections from swivelling out. A flat design of only 25 mm makes it easy to drive in and out. It is easy to clean out dirt and leaves from the rail, as it is open on the ends.









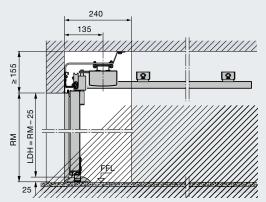
Space requirement and fitting dimensions

For side sliding sectional doors with ES or DS track application

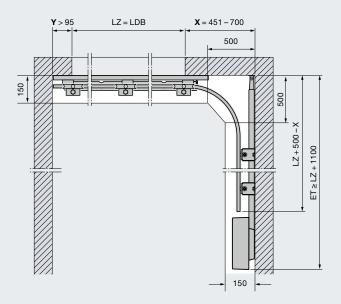
Fitting dimensions (operator wall fitting)

100 25 LDH = RM Σ

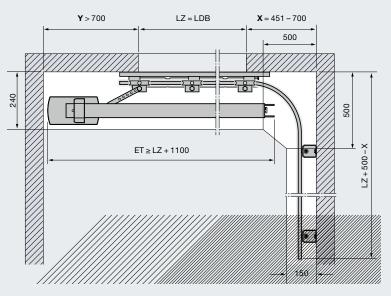
Fitting dimensions (operator ceiling fitting)





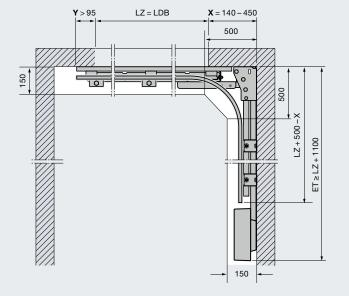


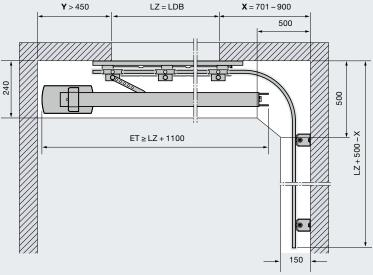
ES track application (single track) operator ceiling fitting A



DS track application (double track) - operator wall fitting

ES track application (single track) operator ceiling fitting B





Determination of operator boom (ES and DS track application)

Door width (LZ)	Operator boom	Distance back (total length of SupraMatic / ProMatic operator)
≤ 2205	K	3200
≤2375	М	3450
≤ 3000	L	4125
≤ 3275	XL	4375
≤ 4750	5500	5725
≤ 6500	7000	7225

The distance back (total length of operator) can be shortened on-site up to ${\rm LZ}+1100~{\rm mm}.$

The side guide can be set back up to 125 mm if the distance back (total length of operator) is smaller than LZ + 1100 mm.

Size range (max.)

	3000																										
	2875																										
Door height grid (RM)	2750																										
	2625																										
	2500																										
	2375																										
hgie	2250																										
o r	2205																										
۵	2125																										
	2080																										
	2000																										
	1875																										
		2000	2080	2125	2205	2250	2375	2500	2625	2750	2875	3000	3125	3275	3500	3750	4000	4250	4500	4750	2000	5250	5500	2200	0009	6300	6500
		Door width grid (LZ)																									
		4	4	4	4	4	5	5	5	5	9	9	9	7	7	ω	80	80	6	10	10	10	7	12	12	12	13
													No.	of s	ecti	ons											

Intermediate widths are also available for M-ribbed and L-ribbed doors.

Sandgrain, Silkgrain, Decograin surface finishes: not available in widths 2625, 2875, 5250, 6300

Panelled, Decograin: not available in widths 2080, 2205, 2625, 2750, 2875, 5250, 6300

Explanations

RM .Z .DH .DB ET	Grid height (ordering size) Clear frame dimensions (ordering size) Clear passage height Clear passage width Distance back (total length with operator)
<	Space requirement on curve side
/	Space requirement on stop side

For further information, please see the fitting data or contact your Hörmann partner.

Dimensions in mm 21



Experience Hörmann quality

For every application involving new construction and modernisation

Hörmann provides an excellent basis for comprehensive planning. Carefully matched solutions offer you the very best in perfectly designed products for every area.

Garage doors

Optimally match your personal architectural style: up-and-over or sectional doors made of steel or timber.

Door operators

Enjoy extra convenience and break-in-resistant security: Hörmann operators for garage doors and entrance gates.

Entrance doors

Our comprehensive entrance door ranges include models that fit almost every need and requirement.

Steel doors

Sturdy doors for your entire home, from basement to roof.

Frames

Choose from our comprehensive range of products for new construction, expansion and modernisation.



Garage doors and entrance gate operators



ThermoPro entrance door



Steel doors

Hörmann: Quality without Compromise



Hörmann is the only manufacturer worldwide that offers you a complete range of all major building products from one source. We manufacture in highly-specialised factories using the latest production technologies. The close-meshed network of sales and service companies throughout Europe, and activities in the USA and China, make Hörmann your strong partner for first-class building products, offering "Quality without Compromise".

GARAGE DOORS
OPERATORS
INDUSTRIAL DOORS
LOADING EQUIPMENT
HINGED DOORS
DOOR FRAMES

